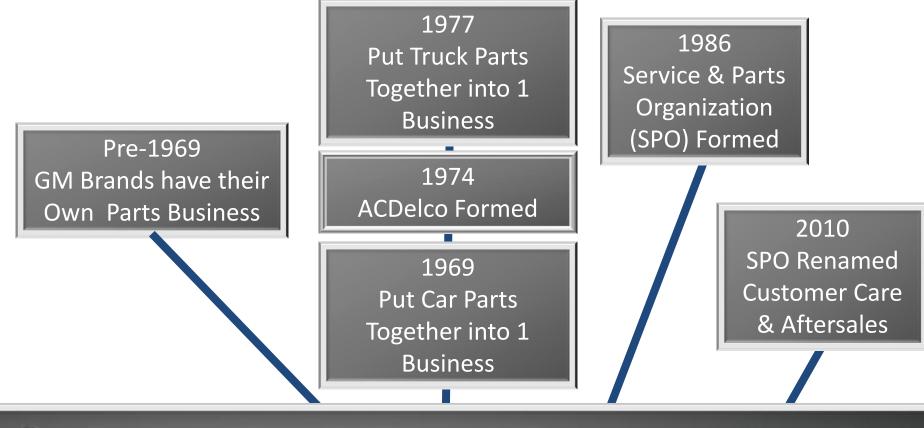
CUST 133 Customer Care & Aftersales



Quick History







Who Are We?

 GM Customer Care & Aftersales sells automotive replacement parts for GM and non-GM vehicles





Dedicate
Distribution
Group



Parts Retailers






Independent Service Centers

How Many Parts do we have?

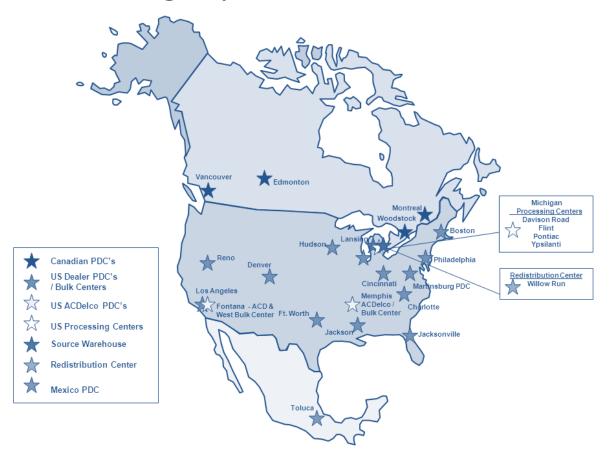
- More than 1,500,000 World Wide
- In North America we Store 380,000 Different Parts





Where do we put all those parts?

- Around the World we have 72 warehouses in 32 Countries
- In North America we have
 - 32 Processing Centers & PDC's
 - 16 Million sq. ft. of storage space



North America Trivia: 16 Million Square Feet?

•Average Houses - 10, 667

•Football Stadiums - 9

•New York City Blocks - 67

•Empire State buildings - 7.5

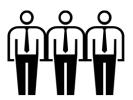


How do they get to the customer?

- Parts are picked, packed & shipped from warehouses daily
 - One fork truck driver can drive over 1200 miles in one year .
- Our Delivery Trucks Drive About 205,000 miles a Day
 - That is more than 8 times around the world
 - And... almost to the Moon

Moving from "The Art of Pricing" to "The Science of Pricing"

MANUAL CHANGE



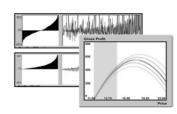
Prone to errors, sometimes too high, sometimes too low

AUDITABLE PROCESS

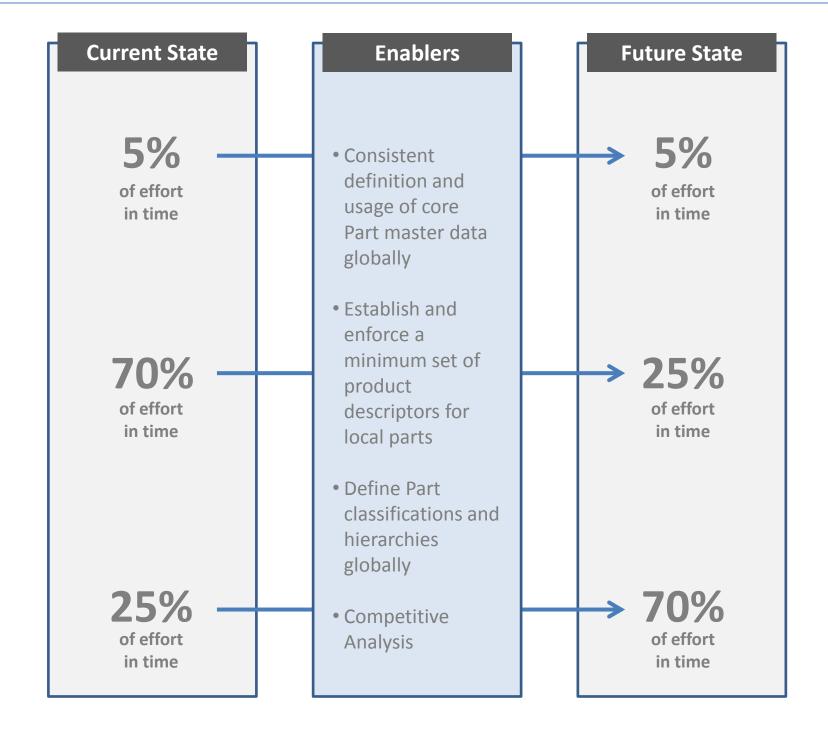


Strategic look at OEM, aftermarket, etc. Cyclical, and recalibrated all the time

FORMULA BASED



Formulas for averages, quantities; Cyclical, and recalibrated all the time









Challenges and Benefits

ART

MANUAL CHANGE



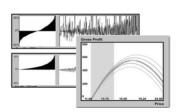
Prone to errors, sometimes too high, sometimes too low

AUDITABLE PROCESS



Strategic look at OEM, aftermarket, etc. Cyclical, and recalibrated all the time

FORMULA BASED



Formulas for averages, quantities; Cyclical, and recalibrated all the time

Current State Challenges

- Data quality
- Data governance
- X Lack of common data definitions
- Restrictions systems capability
- Competitive benchmarking

Future State Benefits

- ✓ Quicker completion of SWOT analysis
- ✓ Higher levels of automation
- ✓ Reduction in errors
- ✓ Better scientific initial pricing and repricing

Pricing Initiatives

Current CCA initiatives

Pricing enablers

Output

Global Pricing



- Strategy mapping
- Repeatable training
- Global competitive database
- Location to location pricing

Master Data Management (MDM)



 Consistent definition and usage of core part master data globally Optimized pricing

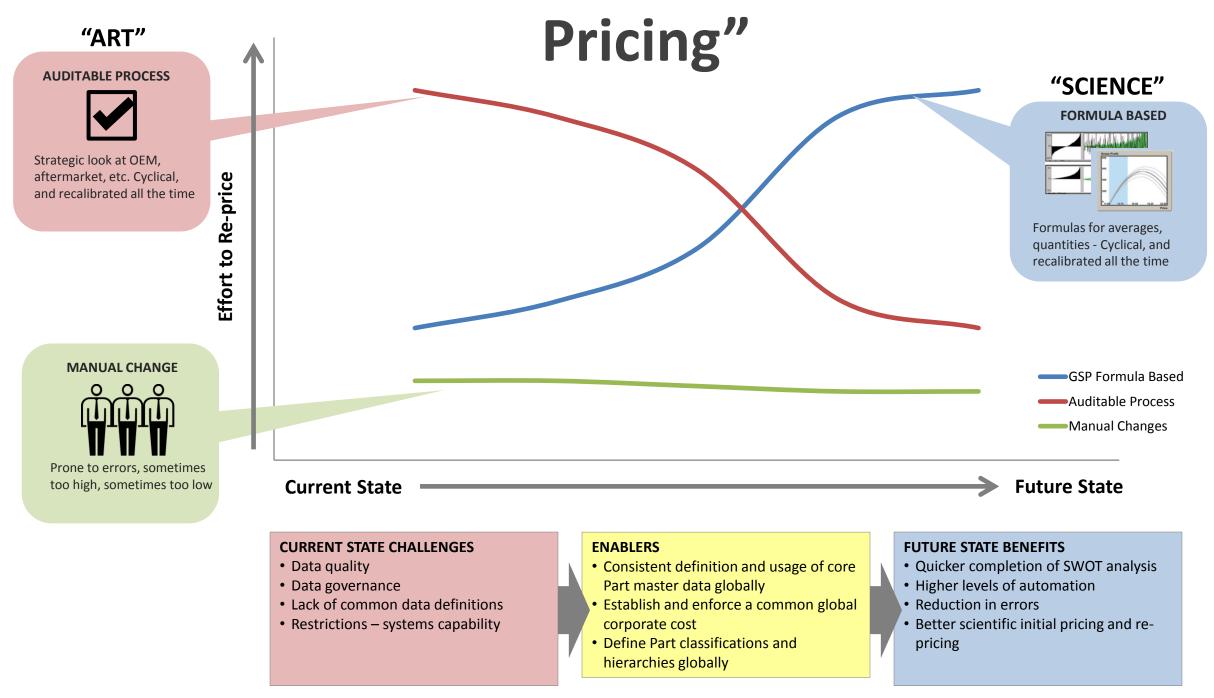
Parts Classification



- Define part classifications and hierarchies globally
- Competitive analysis collection and process



Moving from "The Art of Pricing" to "The Science of



Back up slides

Pricing Processes and GSPS Capabilities

Global Strategic Pricing System

- Price Point Driven (20 current and 20 future)
- Main Rule Policies- Target Price, etc

 Part Segmentation (groupings)

- Reporting/Analytics
- Price Buckets (Up to 20 per part/location Current and Future)
- Graphical Analysis
- Outlier Identification
- Segment/Policy Creation

- Pricing Policies
- Strategy Code Driven (lifecycle, warranty, etc.)
- Multiple Reference Points
- Alignment Strategies
- Pricing Thresholds/Alerts
- Rounding Rules
- Supersession
- Review Reasons/Alerts

- Policy Step Analysis (10.6)
- Multi Attribute Group Pricing (10.7)
- ABC Classification (10.6)
- Policy Run Ordering (10.x)
- Segment Groups (10.7)

- Competitive Price Analysis
- Tier Pricing
- Refurb vs New
- Market Adaptive Pricing
- Group Steps
- Leather vs Cloth
- Engine Sizes

- Group Price Analysis
- Kits
- Price Book Management

Manual Processes

Cost Change Management

Clean Up Part Data(SWOT)

- Strategic Price Analysis
- MDM Clean Up

- Dealer Price Complaints
- Are you using Complaint Mgmt module?

Current GSP capability Future GSP capability GSP capability not used Manual process







