

Objectives

PTC° Live Global

Primary Objectives of this Presentation:

- · Highlight BlackBerry challenges, deployment, and post deployment activities
- Introduce PTC Windchill 10.1 DTI Functionality (what can it do, what can't it do)
- Prepare others deploying DTI by providing FAQs, preferred PTC Windchill environment settings, and tips and tricks discovered during Blackberry's journey
- · Present anticipated PTC Windchill 10.2 enhancements that improve the DTI end-user experience



Importance of Product Document Management

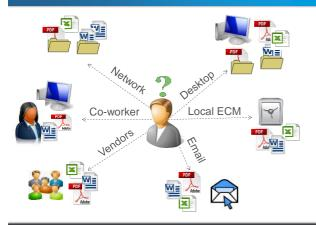
Products require large amounts of documents to design, test and build



Documentation for aircraft can weigh more than the aircraft!

Document Management Challenges

PTC^{*} Live Global



Challenges

Documents in many locations
Understanding document status
Managing document relationships

Negative Consequences

Working on incorrect versions

Unable to find and share latest documents

Unable to standardize processes

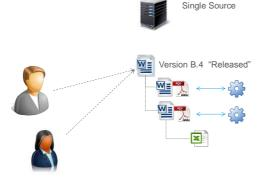
Metrics

Time spent on documents (duplication of work)

Rework of documents

Cost of multiple systems & processes

Document Management Transformed Customer



Positive Outcomes

Reduce rework on documents

Easy to search and find latest documents

Easily relate documents to product information

After Scenario

Single source for documents

product, project, team and access controlled

"PTC Windchill enabled the unified creating process and management methodology of critical product documents, in a way which nearly did not affect end users' daily work; easier sharing of product documents with teammates, across projects, products, even product lines; and The result: short delivery cycle and increased effectiveness and efficiency."

- Huawei

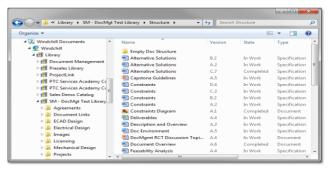
PTC Solution Capabilities Document Management

PTC^{*} Live Global

Document Version / Iteration control

Desktop / MS Office Integration

Document Types



△ 🔳 0003383283, Product Specification, A.4 ■ 0003383276, Feasability Analysis, A.4 0003400693, Document Overview, A.6 30003383267, Problem Definition, B.11 30003383286, Justification for Product, B.2 W) 30003383285, Alternative Solutions, C.7 0003383275, Feasibility Analysis of Alternatives, A.3 (*) (W) ■ 0003383278, Management Requirements, B.1 0003383268, Standard Practices, A.3 2 0003383270, Deliverables, A.4 * 0003383271, Capstone Guidelines, A.5

Document Templates

Structured Documents

Lifecycle & Access Control

Analysis.docx

What's New in PTC Windchill 10.2 M020



- Improved Microsoft Ribbon UI
 - Split Button Design
 - Most Commonly used Actions = Default
 - · Related Actions in Drop Down
 - Minimal Screen Real Estate
 - Logical Ribbon Groups
 - Full Support for Access keys & KeyTips
 - · Alt button keyboard navigation
 - Update Actions
 - · Update to Latest
 - · Revert to Server Copy
 - Insert (PTC Windchill Attribute) Action
 - · Previously only an RMB action
 - Help Action (about DTI)

- Identify PTC Windchill controlled Documents on local file system (w/ DTI)
- Multiple Document Create UI for Outlook attachments
- Structure Indicator Column in Folder Browser



• Drag-n-drop in Windows Explorer (DTI) to replace content for Checked Out documents

What's New in PTC Windchill 10.2 M030

PTC^{*} Live Global

- New HTML5 Drag-n-Drop action for Folder Browser
 - Supports single and multi-document create actions
 - Available in Firefox, Chrome & Safari (IE support in a future release)



 Attachments Indicator Column in Folder Browser



- Filename document search support
- Multi-object Set State, Check In, Check Out and Undo Checkout from Windows Explorer (w/ DTI)



- Introduction
- Business Challenges, Planning, & Deployment
- PTC Windchill Documents & Desktop Integration
- · Demo #1 WC 10.1 Interface, Create & Modify
- Lessons Learned
- Tips & Tricks
- Enhancements from PTC Windchill 10.2 Upgrade

Introduction

PTC^{*} Live Global

Alex Gioultouridis

- 5th trip to PTC Live, 1st time presenting
- · From Toronto, Canada where 'Windchill' has a whole other meaning
- Education & Experience
 - CNC Machinist, Mech Eng Technologist, Bachelor of Applied Science
 - Worked with PTC products for 20+ years (beginning with Pro/Engineer 9.0)
- · Been with BlackBerry for 5-years
 - Started with management/support of Pro/Engineer Wildfire data for Mechanical Engineering
 - Expanded role to managing/supporting the BlackBerry Windchill & Creo product environment
- Prior to BlackBerry worked with Rand Technologies (PTC VAR) for 11-years with experience in:
 - Support
 - Consulting
 - Training & Courseware Development
 - Sales

.

WHO WE ARE

BlackBerry is for serious business people and the most demanding businesses. BlackBerry offers professional mobility solutions driven by superior productivity, ultimate security and effective communications.

Customers Include:

- · All G7 governments
- 16 of the G20 governments
- · 10 out of 10 of the largest global banks and global law firms
- · top five largest managed healthcare

Introduction PTC' Live Global

BlackBerry at a Glance

- Corporate Overview
 - Corporate headquarters are in Waterloo, Ontario, Canada
 - 7000+ employees
 - ~\$3.3B in cash, cash flow even, profitability expected by FY 2016

· More than a Device organization

- BlackBerry Smartphones
 - · 4 new devices introduced in the past 6-months
 - Secure
 - · Support of native Android Apps
- Enterprise Solutions
 - Mobile Device Management with BES 12 Support of Android, iOS, Microsoft
 - Enterprise Security with BES 12
 - · Security for Android and beyond...
- BBM 91+ Million Users (and growing)
 - · Chat, Voice, Video Chat, Meetings
- Internet of Things
 - Device Software, Cloud Services, Data Interfaces

"QNX provided us with the right combination of stability, real-time performance and functionality. QNX lets us develop, maintain, and upgrade customer systems quickly and easily."

CATERPILLAR®

BlackBerry at a Glance



BlackBerry Passport
Learn more



BlackBerry Classic Learn more



BlackBerry P'9983 Learn more



BlackBerry Leap

Introduction

PTC* Live Global

BlackBerry at a Glance

FINANCIAL POST ARTICLE:

BlackBerry Ltd teases slider phone with curved screen at Mobile World Congress



PTC Products @ BlackBerry

- PTC Windchill 10.1
 - PDMLink
 - · CAD, Documents, Parts
 - ProjectLink
 - Internal & External Collaboration
 - Supplier Management (SUMA)
 - · Manage Preferred Suppliers, Status, Commodity Supplied
 - Product Analytics (WPA)
 - Environmental Compliance
 - PartsLink (deploying 2015)
 - Parts Classification (Searchability & Re-Use)
- · PTC Windchill Servers
 - Replication Servers setup across the world

- PTC Creo 2.0
 - Creo Parametric
 - Mechanical
 - Manufacturing
 - Creo View Lite
 - All BlackBerry
 - Creo View MCAD
 - Interference Analysis
 - Creo View ECAD
 - ECAD-MCAD Collaboration (IDX)
- PTC Integrity 10.1
 - Test Management

* PTC Windchill 10.2 & PTC Creo Parametric 3.0 Upgrades planned for summer 2015

Agenda

- ✓ Introduction
- · Business Challenges, Planning, & Deployment
- PTC Windchill Documents & Desktop Integration
- Demo #1 WC 10.1 Interface, Create & Modify
- · Lessons Learned
- · Tips & Tricks
- Enhancements from PTC Windchill 10.2 Upgrade

Business Challenges

Summary of Document Management challenges prior to deploying Document Management solution with PTC Windchill:

- Multiple Systems/Storage Locations (home grown database, shared drives, other PLM tools)
- Too many interfaces to know (some are difficult to use)
- Difficult to locate (complex or no naming convention)
- Lack of control (ad-hoc access controls or IT managed controls)
- · Lack of standard collaborative environment
- Performance (# of documents in storage space run out of space, slow)

Business Challenges

PTC^{*} Live Global

Requirements proposed to the BlackBerry PTC Windchill team

PTC Windchill Environment:

- Ease of Use (DTI Windows & Office Integrations, Browser environment)
- Secure Collaboration (Context, Roles, IP)
- Performance (speed to locate, speed to upload, download, access remotely)

Document Object Type:

- Version Control & History
- Consistent Structure (Context & Document Templates)
- Searchability (Object Type; Attributes to Classify; Metadata)
- Process & Notifications (Routes, Workflow, & Subscriptions)

Planning & Deployment

Planning

Executive Support

Defined Requirements

Infrastructure

- Define business environment MS Office, Java, Browsers
- Define artifacts to manage (data types)
- Define a context template
- Locations

Communication

- E-mail Notifications
- Training Plan

Training Program

- Instructor Presentation
- Self-paced student guide
- Sandbox context (to practice)



Planning & Deployment

PTC^{*} Live Global

Deployment

Automation

- Script to configure DTI added to 'Software Downloads' page.
- Modify the file:
 - \$WT_HOME/codebase/netmarkets/jsp/software/list.jsp



Document Classification

- Defined a Document soft type
- Created business attributes
 - Doc Sub-Type
 - Functional Group

Locating Methods

- Wiki with folder structure
- Windchill Global Search

Training Program

- Delivered training session In Person & Webcast
- Created & Maintain a Wiki for FAQs & K-Base

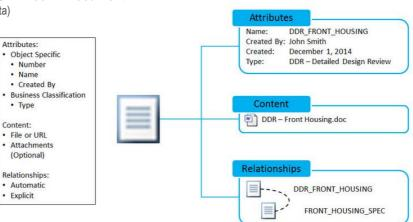
- ✓ Introduction
- ✓ Business Challenges, Planning, & Deployment
- PTC Windchill Documents & Desktop Integration
- Demo #1 WC 10.1 Interface, Create & Modify
- · Lessons Learned
- Tips & Tricks
- Enhancements from PTC Windchill 10.2 Upgrade

grade

PTC Windchill Documents & Desktop Integration

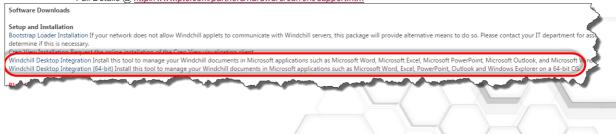


- Attributes (metadata)
- Content
- Links



What is PTC Windchill Desktop Integration (DTI)?

- DTI is a WC client application that enables both MS Office and MS Windows Explorer to directly communicate with PTC Windchill.
- DTI client to be installed on each workstation that will access PTC Windchill
 - Quick Links → Software Downloads → PTC Windchill Desktop Integration
- Supported platforms include:
 - Windows 7 & 8 (32-bit & 64-bit)
 - · Mac OS is NOT supported
 - Full Details @, http://www.ptc.com/partners/hardware/current/support.htm

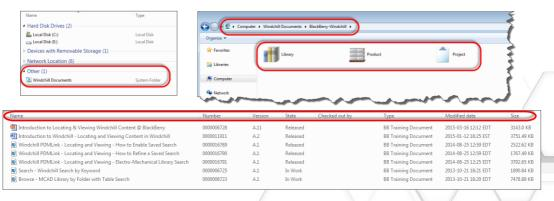


PTC Windchill Documents & Desktop Integration

PTC^{*} Live Global

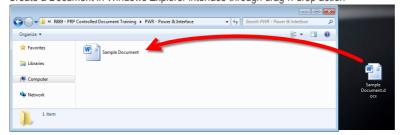
What can DTI Do?

- PTC Windchill Documents icon displayed in Windows Explorer
- Browse the entire PTC Windchill context structure through a Windows style environment
- Display Document Metadata (restricted to OOTB attributes) with Windows view style Details
- Open Document with double-click of mouse



· What can DTI Do?

- Create a Document in Windows Explorer interface through drag-n-drop action



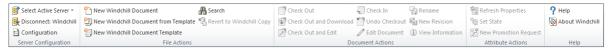
- Directly link to the PTC Windchill Document in the PTC Windchill browser environment





PTC Windchill Documents & Desktop Integration

- What can DTI MS Office Integration Do?
 - DTI adds a custom PTC Windchill ribbon to supported MS Office applications
 - MS Word, MS Excel, MS PowerPoint, MS Outlook Versions 2007, 2010, 2013



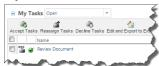
- PTC Windchill Documents can be managed directly within the authoring MS Office application (Ex. Check Out, Check In, Edit).
- Author a new Document directly from MS Office application
 - · New Document
 - · New from Template
- Documents managed in DTI have Windchill metadata embedded within the primary content being managed.

PTC Windchill Documents & Desktop Integration

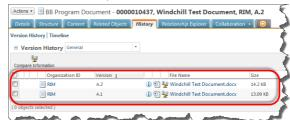
· What functions are not available within PTC Windchill 10.1 DTI?

- Add Attachments
- Initiate a Route (ProjectLink)

My Tasks



Document History



New Folder & New Promotion Request



PTC Windchill Documents & Desktop Integration

PTC* Live Global

DTI Local Cache

- A copy of an opened Document is saved to Local Cache ('Local Copy')
- The Save action from MS Office stores the changes to a Document to the Local Cache.
- Context structure is replicated in Local Cache as you navigate through DTI
- Located C:\Users\%username%\Documents\Windchill



- Check In operation provides the option to send the 'Local Copy' to the recycle bin
 - PTC Windchill Preference: Attachments → Send Local File To Recycle Bin

- ✓ Introduction
- ✓ Business Challenges, Planning, & Deployment
- ✓ PTC Windchill Documents & Desktop Integration
- Demo #1 WC 10.1 Interface, Create & Modify
- Lessons Learned
- · Tips & Tricks
- Enhancements from PTC Windchill 10.2 Upgrade



- · Illustrate Windows Style Environment
- Create a document Drag-n-Drop
- · Table View to show PTC Windchill Attributes vs. Windows Details
 - Real Metadata (including configured attributes 10.2 enhancement)
 - RMB functionality Ex. Check-Out, Rename, etc
- · Modify a Document
 - Open in MS Office Application
 - Office Integration & WC Ribbon
- · Access to PTC Windchill browser environment

- ✓ Introduction
- ✓ Business Challenges, Planning, & Deployment
- ✓ PTC Windchill Documents & Desktop Integration
- ✓ Demo #1 WC 10.1 Interface, Create & Modify
- · Lessons Learned
- Tips & Tricks
- Enhancements from PTC Windchill 10.2 Upgrade
- Demo #2 WC 10.2 Enhancements in Action

PTC^{*} Live Global

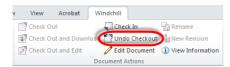
- Default the Context Display type to All
 - By default the DTI context contents appear empty
 - Preference: Documents → Default contexts under Windchill Documents in Windows Explorer
 - Value: All

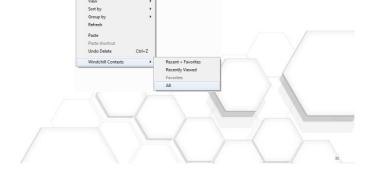


Alternatively, from DTI, hold down the right-mouse-button and pick PTC Windchill Context → All

· Too Many Unintended Check Outs

Communicate the Undo Check-Out function





- · Not everyone is going to like the Desktop and/or MS Office Integration Environment
 - Perform partial installation (remove Office Integration for document consumers)



Introduce the Windchill Browser interface



Lessons Learned

- · Make users aware of the Local Cache
 - Refer back to the DTI Local Cache slide
 - Save vs. Check-In
 - · Where is data stored when hitting Save? Or when downloaded?
- Replication of data save a copy to the Desktop, plus WC Local Cache, plus WC
 - Tip & Trick to address this issue (Send to Recycle Bin)
- Unable to make a Document independent from PTC Windchill once loaded via DTI
 - Addressed with Windchill 10.2



- Document Authors Do not combine management of Documents in both DTI & Browser Env.
 - PTC Windchill Browser Interface
 - Documents downloaded to C:\Users\<username>\Downloads
 - If the Document was created in the browser interface:
 - No Windchill metadata embedded in the document
 - No link to the DTI environment
 - PTC Windchill Desktop Integration
 - · Documents downloaded to the PTC Windchill DTI Local Cache
 - · If the Document was created in the DTI interface:
 - PTC Windchill metadata embedded in the document
 - Linked to the DTI environment





- Unable to modify a Document (hidden Check-Out prompt)
 - When opening a Document a Confirmation appears with a prompt to 'Check Out' the document
 - Until responding to the prompt, the 'Document Actions' function remain greyed out

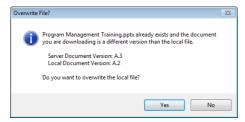


- If the 'Confirmation' window appears to be hidden, there are two methods to bring the window forward:
 - · From the Windows Toolbar, hover the mouse cursor over the MS Office application associated with the open Document
 - Press the ALT+TAB keys to toggle between all open windows until the 'Confirmation' window is selected



· Addressing the Overwrite File prompt in DTI

- Be careful as there is no Undo function. Locally saved data can be overwritten!!!



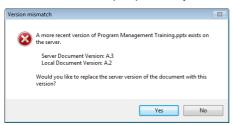


Lessons Learned

PTC^{*} Live Global

• Interpreting PTC Windchill Version Messages

Read Version Mismatch prompts carefully





- ✓ Introduction
- ✓ Business Challenges, Planning, & Deployment
- ✓ PTC Windchill Documents & Desktop Integration
- ✓ Demo #1 WC 10.1 Interface, Create & Modify
- ✓ Lessons Learned
- · Tips & Tricks
- Enhancements from PTC Windchill 10.2 Upgrade



Custom icons for non-MS Office files

- · The customized file types are done using the PTC Windchill file wt.content.DataFormatUtil
- Refer to the "PTC Windchill Administration Configuring Your Windchill Environment Guide" under the "Specifying MIME Types for Content Indexing" section.
- Supply the MIME information and can include an icon.
- · For example:
 - formatName = H3D
 - mimeType = application/octet-stream
 - description = Altair HyperView Player
 - indexable = false
 - icon = netmarkets/images/hvpctrl-16.gif
 - extensions = H3D



- Creating a new independent copy of a Document through MS Office Integration
 - 1. Open the MS Office Document that is currently managed in Windchill that you plan to copy.
 - 2. Pick the Windchill tab and select New Windchill Document



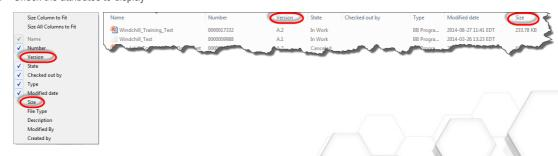
- 3. From the New Document window, select a Context and select Next
- 4. From the **New Document** window:
 - Enter a new Name
 - · Pick a folder Location
 - · Select Finish
- The new/copied document is independent of the original file and appears in the assigned Windchill folder with the new name



Tips & Tricks

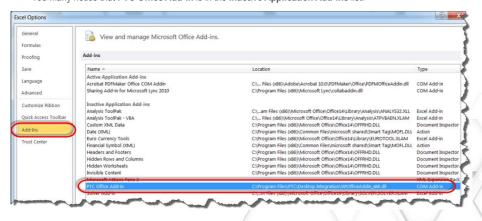
PTC^{*} Live Global

- · How to display File Size and Version in DTI
 - 1. Change the Windows View style to Details
 - 2. Right-Click on a column to display the attribute options
 - 3. Check the attributes to display



Windchill DTI 10.1 does not support the display of business configured Table Views or attributes

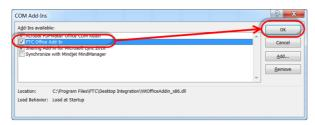
- PTC Office Add-In disabled (no PTC Windchill tab)
 - 1. From a MS Office application (Ex. MS Excel) select File → Options
 - 2. From the Excel Options window select Add-Ins
 - · You many notice that PTC Office Add-in is in the Inactive Application Add-ins list.



Tips & Tricks

PTC* Live Global

- PTC Office Add-In disabled (no PTC Windchill tab)
 - 3. In the bottom left of the Excel Options page, select the Manage drop-down list and pick COM Add-ins followed by Go.
 - 4. From the COM Add-Ins window, pick PTC Office Add-In and select OK



- Below is a link to the official MS Office Support site.
 - https://support.office.com/en-us/article/Enable-or-disable-add-ins-in-Office-programs-3e533d0f-a6cf-44b7-b6b4-3d9185b5e025?ui=en-US&rs=en-US&ad=US

- ✓ Introduction
- ✓ Business Challenges, Planning, & Deployment
- ✓ PTC Windchill Documents & Desktop Integration
- ✓ Demo #1 WC 10.1 Interface, Create & Modify
- ✓ Lessons Learned
- ✓ Tips & Tricks
- Enhancements from PTC Windchill 10.2 Upgrade



Enhancements from PTC Windchill 10.2 Upgrade


PTC° Live Global

- 1. Option to remove embedded PTC Windchill data
- 2. Custom Table Views with BlackBerry Defined Attributes
- 3. Preference to prevent Check-Out/Check-In prompt
- 4. More functions through RMB
- 5. Drag-n-Drop file overwrite/versioning
- 6. PTC Windchill Search



- 1. Option to remove embedded PTC Windchill data
 - DTI managed documents contain the related PTC Windchill metadata.
 - 10.2 introduces the ability to remove the metadata
 - From within MS Office
 - From DTI Interface

MS OFFICE INTEGRATION



Enhancements from PTC Windchill 10.2 Upgrade

PTC* Live Global

2. Custom Table Views with BlackBerry Defined Attributes

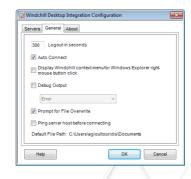


Enhancements from PTC Windchill 10.2 Upgrade

3. Preference to prevent Check-Out/Check-In prompt

Preference to prevent Check Out Pop-up





• PTC Windchill Preference: *** Insert value here ***

Enhancements from PTC Windchill 10.2 Upgrade

PTC^{*} Live Global

4. New functions through RMB

- Undo Checkout
- Check Out
- Check In
- Edit
- Revise
- New Promotion Request
- Compare Document Version (History)
- Compare Documents

PTC WINDCHILL 10.2

Open View Information Download Primary File Check In Check Out Check Out and Download Check Out and Edit Undo Checkout Edit Revise Rename Set State Delete Reassign Life Cycles New Promotion Request Compare Document Versions Compare Documents Open File Location

PTC WINDCHILL 10.1

Open
Rename
View Information

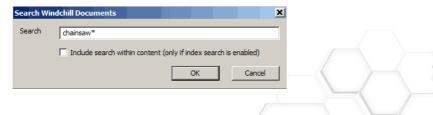
Enhancements from PTC Windchill 10.2 Upgrade

5. Drag-n-Drop file overwrite/versioning

- File on desktop can be modified and the dragged onto of WC document to replace content
- Insert image.....

6. PTC Windchill Search

Users can now perform a context search for a document (including the use of wildcards '*')



Agenda

PTC* Live Global

- ✓ Introduction
- ✓ Business Challenges, Planning, & Deployment
- ✓ PTC Windchill Documents & Desktop Integration
- ✓ Demo #1 WC 10.1 Interface, Create & Modify
- ✓ Lessons Learned
- ✓ Tips & Tricks
- ✓ Enhancements from PTC Windchill 10.2 Upgrade

- · Your feedback is valuable
- Don't miss out on the chance to provide your feedback
- Gain a chance to win an instant prize!
- Complete your session evaluation now

PTC[®] Live Global

PTC PRODUCT & SERVICE ADVANTAGE*

- Other PTC Windchill Lessons Learned and Tips & Tricks
 - PTC Windchill lacks a Download Manager (free ware available logged a Product Idea)
 - PTC Windchill Performance when travelling (Replication Servers)
 - Java 1.7 for Document Upload (WC Preference)
 - Too many folders (Folder Level access controls applied to maintain structure)



PTC* Live Global

• Connectivity (hidden login Windows)

