## PTC<sup>®</sup> Live Global

Change Management Best Practices: Executing the Change Process

Jeff Zemsky

Solutions Management Director

June 9th, 2015



## Agenda

- Change Management process
- Executing Change Management Getting more value
- Roadmap
  - Windchill 10.2 M030 & X-26



## **Change Management sessions**

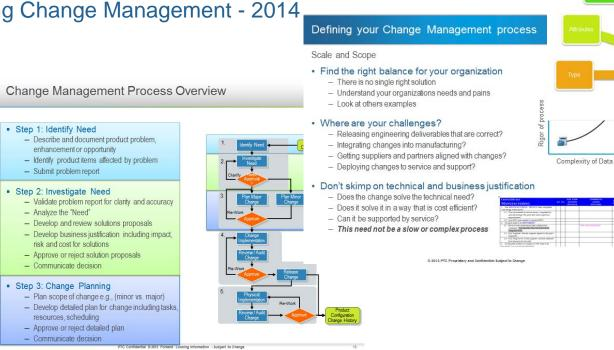


Change Management Configuration points

Tools to leverage in meeting your needs

- Change Management Process overview 2012
- Implementing the Process, OCM & Measuring Change 2013

Configuring Change Management - 2014



## **Key Capabilities for Change Management**

#### **Change Management Best Practices**

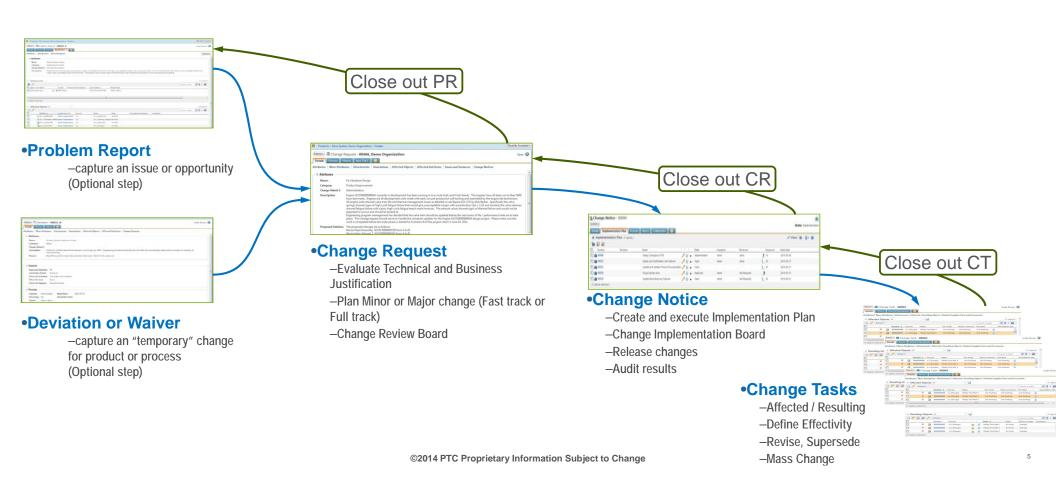
- Standardized, automated change management
- Integrated, x-discipline change management
- Integrated product issue management
- Deviation / waiver management

#### **Key Change Management Capabilities**

Pre-configured change objects	OOTB change that links product information directly to problem reports, change requests and change notices	Consistent and predictable change processing
Automatic routing of change tasks	Workflow driven tasks based on templates	Improved efficiency
Capture electronic signatures and audit trails	Change records, including sign-offs, markups and comments connected to product data	Traceability into changes
Automatic synchronization with manufacturing systems	Publish updated information to downstream systems when changes are resolved	Closed-loop changes / up-to-data manufacturing information
Business Rules	Automatically check 'actions' to ensure objects are meet process rules	Ensure processes follow company policies

## Windchill Change Management Process overview

•Three processes: FAST (simplified oversight), FULL (full CRB / CIB review) and BASIC (very light weight CN)



## **Change Management Vision**

#### Scalable Change processes – Simple to Complex

- Provide consistent, highly flexible process execution
  - Scale from Simple to Robust change processes via configuration
- Deliver Enterprise coordination, access, visibility -
  - Early and often view to key stake holders
- Cross-discipline involvement

#### Productivity & Planning - Changing the Change Game

- Manage WIP data throughout the change process
- Improved creation of the intent and plan of the change
  - concurrent change/cross-discipline
- Impact analysis across configurations

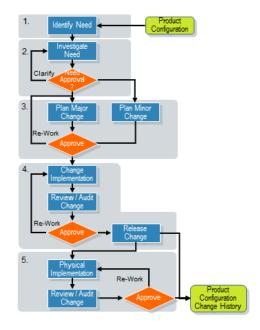
#### Improving Decision Quality

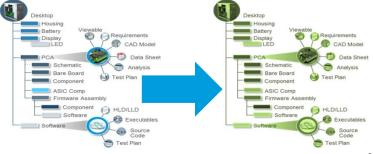
- Visibility to other Changes and previous decisions
- Help companies prepare the data to deliver repeatable, high quality decisions
- Ensure good decision quality
  - Automated/Integral Platform Validation with Change
  - Validating rule changes
  - Validating design changes

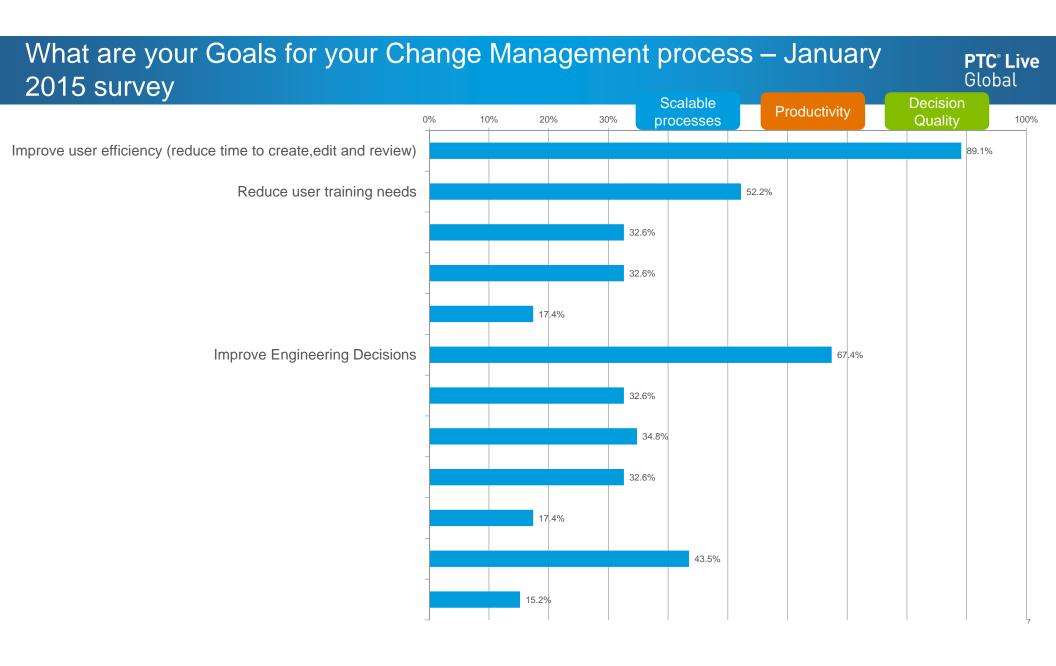
Scalable processes

Productivity

Decision Quality







## **Change Process Examples**

Leveraging Windchill capabilities to streamline the process and make it easier to execute

- Change Request Examples
  - Create the Change Request
  - Analyze the Change Request

Scalable processes



Decision Quality

- Change Notice and Change Task Examples
  - Create the Change Notice from Templates
  - Define Change Task users using Multiple Participants
  - Update data using Supersede and Mass Change
  - Work on CAD data with Add to Workspace
  - Organize work on the Task list

## Executing the Change process – Getting more value

Process steps to highlight gaining efficiency and ease in the Change Process

- Creating the Change Request
- Managing your Tasks
- Analyze the Change Task
- Speeding up Change Notice creation
- Validate the data on the Change
- Execute WIP updates efficiently

Scalable processes

Productivity

Decision Quality

Scalable processes

Productivity

Scalable processes

Productivity

Decision Quality

Scalable processes

Productivity

Productivity

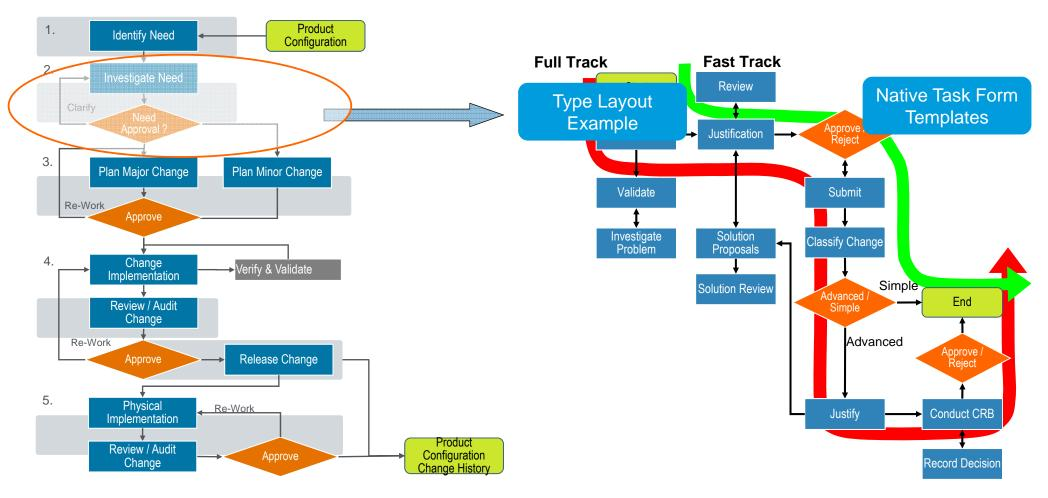
Decision Quality

Scalable processes

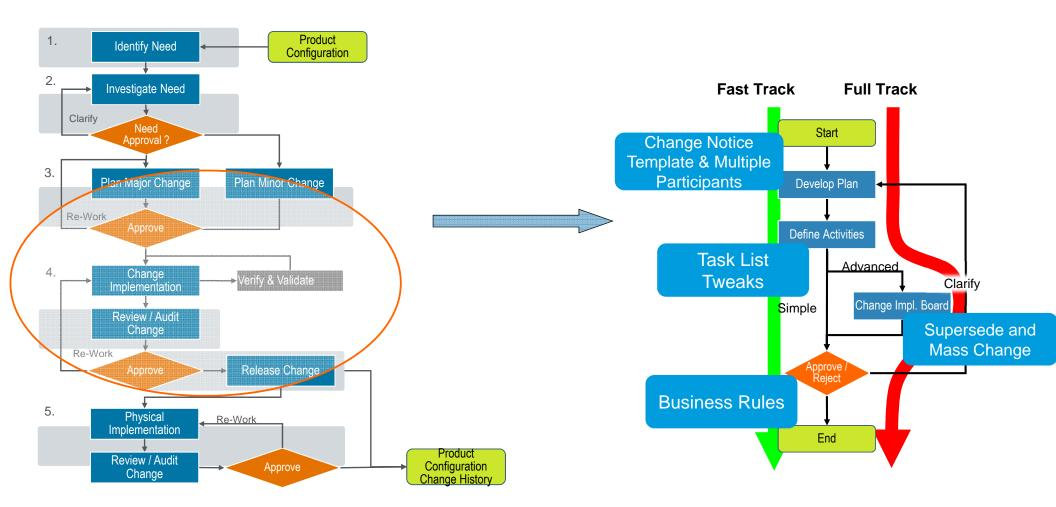
Productivity



## **Change Request Process**



## **Change Notice Process**



Decision

Quality

## Creating the Change Request

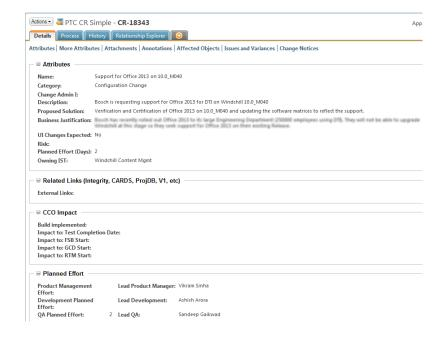
#### Leverage Type Layout

- Deliver a more "form like" look-and-feel to the Change process
- Ease adoption of the change management process by clearly grouping information in the change

Scalable

processes

- Make reviewing simpler and quicker by providing the information users need
- Lower cost of implementation by using configuration
- Type Management Tailoring
  - Easily control what attributes are show and their order
  - Create groups to delineate different sets of attributes
  - Mix modeled and soft typed attributes
  - Support form like feel with features like row-spanning, empty cells and multi-column layouts
  - Define different layouts for Create, Edit and Info pages if needed



**Productivity** 

Example

PTC° Live Global

## Analyze the Change Request

**Productivity** 

Decision Quality

#### Native Task Form Templates – Windchill 10.2 M030

- Increase efficiency of users to review and do work in the Change Process
  - Deliver tasks with the information and actions needed right in the Workflow activity
- Improve adoption of casual and power users alike
  - Eliminate confusion for the user by removing need for additional navigation
- Reduce need for customization
  - Simple configuration to create Workflow Native Task Templates



- Native Task Templates
  - Provide Attributes, Actions and Tables from the Primary Business Object right in the Workflow task
  - Several OOTB examples provided for Problem Report, Change Request, Change Notice, Change Task and Promotion Request
  - Simple configuration to create new Native Task Template

## Using Native Task Form Templates –Windchill 10.2 M030



## Configure your Change Types

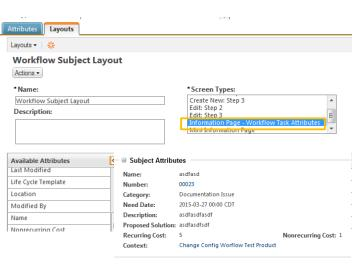


# Configure your Task Form Template

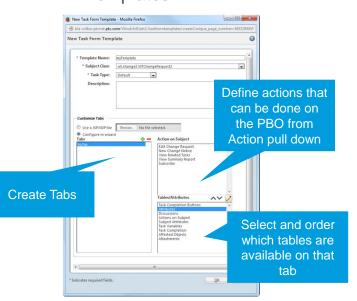


## Update your Workflow

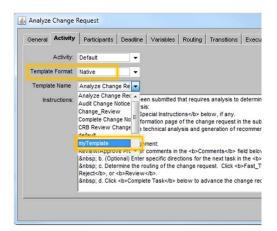
- Define Types
- Define Attributes
- Update Workflow Task layout



 Define Task Form Templates



 Select Template for Workflow actitivies



## Native Task Template - Example



## Speed up creating Change Notices

PTC° Live Global

Context 1

OEM

OEM

Leveraging Change Notice Templates & Multiple Participant Change Tasks

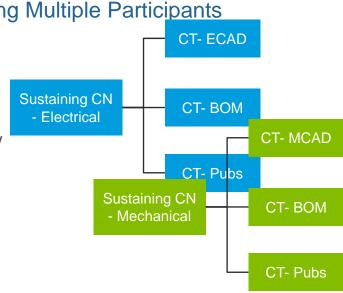
- Speed up creation new Change Notices and related Change Tasks
  - Include common text and Change Tasks without having to re-type every time
- Easily deliver more consistent Changes
  - Provide common patterns based upon predefined Templates

Provide easier selection of users involved in the Change Tasks using Multiple Participants

Leverage resource pools to refine who is working with the change

#### Change Notice Templates

- Define Templates that have predefined attributes and Change Tasks
- Change Tasks can be sequenced and also have Affected Data added automatically
- Create different Templates for different Change Types
- Multiple Participants
  - Allow 1 to many participants per role
  - Use Resource pools to map to Context Roles, Groups, Object Teams



**Productivity** 

─ Visibility

☐ Templates Change Object Templates

Sustaining CN general (i)

Sustaining CN MCAD (i)

NPI CN

(0 objects selected)

Scalable

processes

## Speed up creating Change Notices - Example

Scalable processes

Productivity

Decision Quality

#### **Business Rules**

- Remove manual work to validate your business data
  - Build business knowledge into the process
- Give users the right checks at the right times in the process
- Configure checks into the process
  - Reduce Customization efforts
- Business Rules Framework
  - Supports checking business conditions during the Change and Promotion process
  - Check
    - Attributes of data being released (Attribute Rule)
    - Child data is at the appropriate state (BOM Maturity Rule)
    - For Checked out data
  - Extensible framework
    - Create new rules
    - Ad-hoc launch points

## Validating the Change with Business Rules- Example

## **Excecute WIP Change efficiently**

Scalable processes

Productivity

#### Using Supersede and Mass Change

- Streamline the ability to work with Part and BOM updates within the Change process
- Reduce effort when having to make changes to a large number of BOMs
- Rapidly identify parts that are superseded with new or existing parts
- Mass Change
  - Add, Remove and Replace Parts with a minimum of steps
    - Update related CAD assemblies
  - Insert and Remove CAD and Documents to Parts (including Owner link)
  - Change usage link attributes such as Qty, Find Number, Line Number





- Supersede with new or existing
- Supersede 1:1, 1:n, n:1



## Mass Change – Windchill 10.2 M030 enhancements

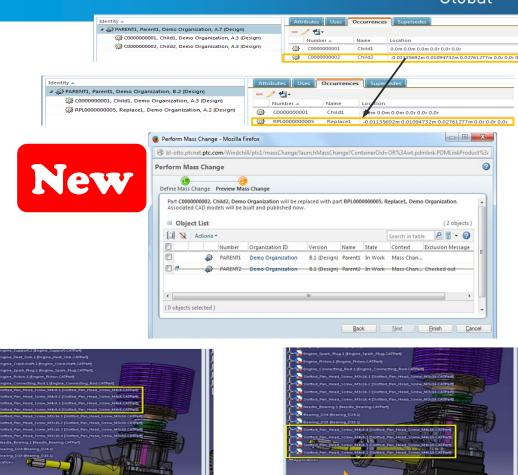
## PTC° Live Global

#### Capabilities

- Provide the ability to update the CAD structure when changing the Part structure
- Capability includes Replace, Insert and Remove
- Location and other information now preserved when Replace action is done
- Enhanced feedback on Mass Change Preview step
- Mass WIP actions on Change tables, Folders and Search

## Benefits

- Reduced overhead & time on reflecting a part change to its multiple parent part structure and the associated CAD structure
- Reduced overhead on locating replaced parts to correct position. Location information is preserved after Mass Change
- Improve user satisfaction on daily operations



## Part Supersede

When to use supersede and when to use replacement

#### Supersede examples

- Example 1: A company has done an analysis and discovered they have 23 part numbers for ½-20UNC-2A 1" grade 5 hex head bolts. They want to use only one to simplify, gain ordering improvements and reduce inventory issues. They will supersede 22 of the parts with the 1 part number they will still use
- Example 2: An electronics company has determined that a specific 47μf capacitor must no longer be used due to safety issues with its design. They will supersede it with another capacitor of the same value and voltage rating

#### Replacement examples

- "Why not just use one-way replacement?" Good question
- Example 3: A company has two parts for a M6-1.0x16 hex had bolt. One is a Class 8.8 and one is a Class 10.9. The Class 10.9 can always replace the Class 8.8 part, but the Class 8.8 part can never replace a Class 10.9 part. In this case, neither part is being pulled from production or being identified as not to use.

## Execute WIP Change efficiently- Example

Decision

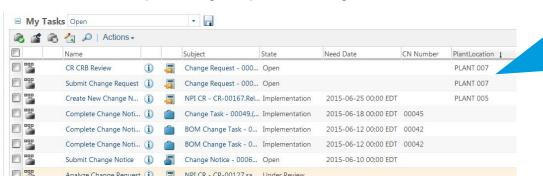
Quality

#### Task List Tweaks

- Make it easier for users to find important tasks in their Tasks
  - Leverage Alias attributes to add information to the Task list from the Primary Business Object
- Simplify organizing of Tasks

Managing your Work

- Use Grouping to rapidly layout and find task by criteria the user chooses
- Alias Attributes
  - Display Alias attributes for the Primary Business Object on the My Tasks Table
    - Can get information across relationships eg. From Change Task get Change Notice Number
    - TIP: Use with Calculated Attribute if you want one column, but have attributes coming from multiple Alias relationships
      - Example Plant attribute on Problem Report, Change Request and Change Notice



- Need Date from any Change Object
- CN Number is from the parent CN of the Change Task
- Plant Location is from either a CR or CN

#### PTC° Live Global

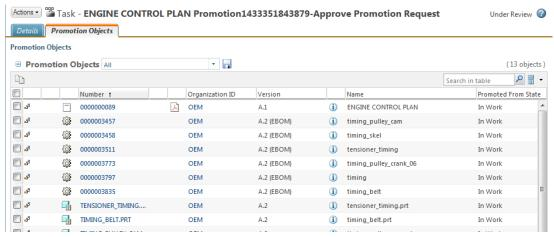
## Managing your Tasks- Examples

## Promotion Request – Bonus Round!



Decision Quality

- Streamline Promotion Request review and approval using the Native Task Form Templates
  - Promotion Objects available in the users Workflow Task



- Simplify the Promotion Request creation further by auto setting Promotion Targets
  - Initially selected objects set as Promotion Targets Available in Windchill 10.2 M020 CPS06 and 10.2 M030
    - New wt.property wt.maturity.autoPromoteType
    - INITIALLY\_SELECTED: Automatically promotes the initially selected objects.
    - INITIALLY\_SELECTED\_AND\_COLLECTED: Automatically promotes both the initially selected and auto-collected objects

## Promotion Request example

## **Executing the Change Management process**

PTC° Live Global

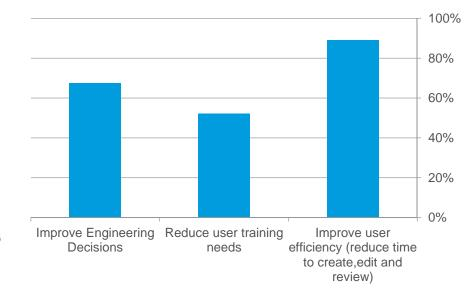
Help deliver on goals for Change Management

Scalable processes

**Productivity** 

Decision Quality

- Deliver an efficient enterprise Change Management process
  - Leverage Windchill PDMLinks Change Management capabilities
- Increase Value added time for users
  - Provide access to the right actions and data at the right time
- Improve adoption
  - Eliminate navigation and bring information to the forefront for users
  - Make it power and simple for casual and expert users
- Lower customization and cost of ownership
  - Easily configurable to meet an organizations change process needs
  - Simplify deployments and migrations



- Your feedback is valuable
- Don't miss out on the chance to provide your feedback
- Gain a chance to win an instant prize!
- Complete your session evaluation now

# PTC® Live Global

